TGS 2610-D00 - for the detection of LP Gas

Features:

FIGARO

- * High selectivity to LP and its component gases (e.g. propane and butane)
- * Low power consumption
- * Long life and low cost
- * Uses simple electrical circuit

Applications:

- * Residential LP gas detectors and alarms
- * Portable LP gas detectors
- * LP gas and vapor detection

TGS2610-D00 is a semiconductor type gas sensor which combines very high sensitivity to LP gas with low power consumption and long life. Due to miniaturization of its sensing chip, TGS2610-D00 requires a heater current of only 56mA and the device is housed in a standard TO-5 package.

TGS2610-D00 uses filter material in its housing which eliminates the influence of interference gases such as alcohol, resulting in highly selective response to LP gas. This feature makes the sensor ideal for residential gas leakage detectors which require durability and resistance against interference gas.

The TGS2610-D00 is able to satisfy the requirements of performance standards such as UL1484 and EN50194.

The figure below represents typical sensitivity characteristics, all data having been gathered at standard test conditions (see reverse side of this sheet). The Y-axis is indicated as sensor resistance ratio (Rs/Ro) which is defined as follows:

Rs = Sensor resistance at various concentrations Ro = Sensor resistance in 1800ppm of iso-butane

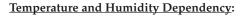
100 Air Ethanol 10 S/Ro 1 0.1 100 1000 1000 1000 1000 10000 Gas concentration (ppm)

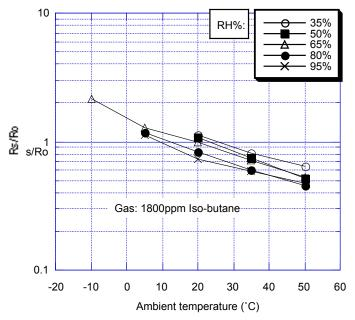
Sensitivity Characteristics:



The figure below represents typical temperature and humidity dependency characteristics. The Y-axis is indicated as sensor resistence ratio (Rs/Ro), defined as follows:

- Rs = Sensor resistance in 1800ppm of iso-butane at various temp/humidities
- Ro = Sensor resistance in 1800ppm of iso-butane at $20^{\circ}C/65\%$ RH



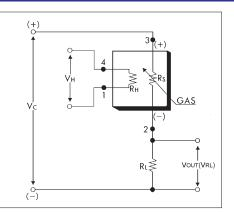


IMPORTANT NOTE: OPERATING CONDITIONS IN WHICH FIGARO SENSORS ARE USED WILL VARY WITH EACH CUSTOMER'S SPECIFIC APPLICATIONS. FIGARO STRONGLY RECOMMENDS CONSULTING OUR TECHNICAL STAFF BEFORE DEPLOYING FIGARO SENSORS IN YOUR APPLICATION AND, IN PARTICULAR, WHEN CUSTOMER'S TARGET GASES ARE NOT LISTED HEREIN. FIGARO CANNOT ASSUME ANY RESPONSIBILITY FOR ANY USE OF ITS SENSORS IN A PRODUCT OR APPLICATION FOR WHICH SENSOR HAS NOT BEEN SPECIFICALLY TESTED BY FIGARO.

Basic Measuring Circuit:

The sensor requires two voltage inputs: heater voltage (V_H) and circuit voltage (V_C). The heater voltage (V_H) is applied to the integrated heater in order to maintain the sensing element at a specific temperature which is optimal for sensing. Circuit voltage (V_C) is applied to allow measurement of voltage (V_{OUT}) across a load resistor (R_L) which is connected in series with the sensor.

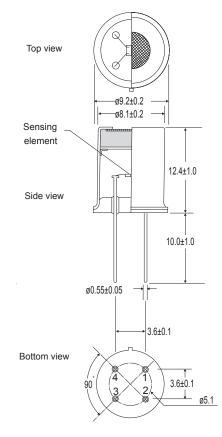
A common power supply circuit can be used for both V_c and V_H to fulfill the sensor's electrical requirements. The value of the load resistor (R_L) should be chosen to optimize the alarm threshold value, keeping power dissipation (Ps) of the semiconductor below a limit of 15mW. Power dissipation (Ps) will be highest when the value of Rs is equal to R_L on exposure to gas.



Specifications:

Model number			TGS2610-D00	
Sensing principle			MOS type	
Standard package			TO-5 metal can	
Target gases			Butane, LP gas	
Typical detection range			1~25% LEL	
Standard circuit conditions	Heater voltage	Vн	5.0±0.2V AC/DC	
	Circuit voltage	Vc	5.0±0.2V DC	Ps≤15mW
	Load resistance	R∟	variable	0.45kΩ min.
Electrical characteristics under standard test conditions	Heater resistance	Rн	approx 59Ω at room temp.	
	Heater current	Ін	56±5mA	
	Heater power consumption	Рн	280mW	Vн=5.0V DC
	Sensor resistance	Rs	1.2~12.0kΩ in 1800ppm iso-butane	
	Sensitivity (change ratio of Rs)		0.37~0.60 in iso-butane	<u>Rs (3000ppm)</u> Rs (1000ppm)
Standard test conditions	Test gas conditions		iso-butane in air at 20±2°C, 65±5%RH	
	Circuit conditions		Vc = 5.0±0.01V DC VH = 5.0±0.05V DC	
	Conditioning period before test		7 days	

Structure and Dimensions:



u/m:mm

Pin connection:

- 1: Heater
 - 2: Sensor electrode (-)
 - 3: Sensor electrode (+)

4: Heater

FIGARO USA, INC. 121 S. Wilke Rd. Suite 300 Arlington Heights, Illinois 60005 Phone: (847)-832-1701 Fax: (847)-832-1705 email: figarousa@figarosensor.com

The value of power dissipation (Ps) can be calculated by utilizing the following formula:

$$P_{S} = \frac{(V_{C} - V_{RL})^{2}}{R_{S}}$$

Sensor resistance (Rs) is calculated with a measured value of VOUT(VRL) by using the following formula:

$$Rs = (\frac{V_C}{V_{RL}} - 1) \times R_L$$

For information on warranty, please refer to Standard Terms and Conditions of Sale of Figaro USA Inc. All sensor characteristics shown in this brochure represent typical characteristics. Actual characteristics vary from sensor to sensor. The only characteristics warranted are those in the Specification table above.